SPECIFICATIONS

WF223BD01/02 8³/₄" die cast, paper/glass fibre cone mid/woofers

The 8³/₄" transducers WF223BD01 (4 ohm) and WF223BD02 (8 ohm) were designed as high performance bass/midrange units for monitors and high-end hi-fi speakers. They offer outstanding deep bass performance and dynamic and detailed midrange.

Ideal for 3-way constructions they additionally offer designers the rare opportunity of working with 8" 2-way solutions if paired with a suitable tweeter like for instance some of the Wavecor 30 mm units.

FEATURES

- Balanced Drive motor structure for optimal drive force symmetry resulting in largely reduced even order harmonic distortion
- Copper cap on center pole to reduce voice coil inductance and to minimize variations in voice coil
 inductance as a function of voice coil position
- Cone made of a new paper/glass fiber mix with improved consistency and stability
- Rigid die cast alu chassis with extensive venting for lower air flow speed reducing audible distortion
 Vented voice coil former for reduced distortion and compression
- Vented voice conformer for reduced distortion and compression
 Vented center pole with dual flares for reduced noise level and compressions at large cone excursions
- Heavy-duty black fiber glass voice coil former to reduce mechanical losses resulting in better dynamic performance and low-level details
- Large motor with 1½" voice coil diameter for better control and power handling
- Built-in alu field-stabilizing ring for reduced distortion at high levels
- Low-loss suspension (high Qm) for better reproduction of details and dynamics
- Black plated motor parts for better heat transfer to the surrounding air
- Conex spider for better durability under extreme conditions
- Gold plated terminals to ensure long-term trouble free connection

NOMINAL SPECIFICATIONS

		WF223BD01		WF223BD02		
Notes	Parameter	Before	After	Before	After	Unit
		burn-in	burn-in	burn-in	burn-in	
	Nominal size	8	3/4	8	3/4	[inch.]
	Nominal impedance		4		8	[ohm]
	Recommended max. upper frequency limit		2	2		[kHz]
1, 3	Sensitivity, 2.83V/1m	89.5		86.5		[dB]
2	Power handling, short term, IEC 268-5, no additional filtering	1,200		1,200		[W]
2	Power handling, long term, IEC 268-5, no additional filtering	300		300		[W]
2	Power handling, continuous, IEC 268-5, no additional filtering	150		150		[W]
	Effective radiating area, Sd	2	13	2	13	[cm ²]
3, 6	Resonance frequency (free air, no baffle), F _S	32.6		33.1		[Hz]
	Moving mass, incl. air (free air, no baffle), Mms	3	4	33		[g]
3	Force factor, Bxl	7.7		9.5		[N/A]
3, 6	Suspension compliance, C _{ms}	0.70		0.70		[mm/N]
3, 6	Equivalent air volume, V _{as}	45		45		[lit.]
3, 6	Mechanical resistance, R _{ms}	0.48		0.48		[Ns/m]
3, 6	Mechanical Q, Q _{ms}	14.5		14.3		[-]
3, 6	Electrical Q, Qes	0.40		0.47		[-]
3, 6	Total Q, Qts	0.39		0.46		[-]
4	Voice coil resistance, R _{DC}	3	3.4		6.2	
5	Voice coil inductance, Le (measured at 1 kHz)	0.13		0.20		[mH]
	Voice coil inside diameter	39		39		[mm]
	Voice coil winding height	18		18		[mm]
	Air gap height	5		5		[mm]
	Theoretical linear motor stroke, Xmax	±6.5		±6.5		[mm]
	Magnet weight					[g]
	Total unit net weight excl. packaging	2.5		2.5		[kg]
3, 5	Krm					[mohm]
3, 5	Erm					[-]
3, 5	Kxm					[mH]
3, 5	Exm					[-]

Note 1 Measured in infinite baffle.

Note 2 Tested in free air (no cabinet).

Note 3 Measured using a semi-constant current source, nominal level 2 mA.

Note 4 Measured at 25 deg. C

Note 5 It is generally a rough simplification to assume that loudspeaker transducer voice coils exhibit the characteristics of an inductor. Instead it is a far more accurate approach to use the more advanced model often referred to as the "Wright empirical model", also used in LEAP-4 as the TSL model (www.linearx.com), involving parameters K_{rm}, E_{rm}, K_{xm}, and E_{xm}. This more accurate transducer model is described in a technical paper <u>here at our web site</u>.

Note 6 After burn-in specifications are measured 12 hours after exiting the transducer by a 20 Hz sine wave for 2 hours at level 10/14.1 V_{RMS} (4/8 ohm version). The unit is not burned in before shipping.

Specifications are subject to change without any further notice. Copyright © 2015 by Wavecor Ltd., Guangzhou, China. All rights reserved. Wavecor® is a registered trademark of Wavecor Ltd. For more information please visit <u>www.Wavecor.com</u>







SPECIFICATIONS

Ohm

300 200 100

50

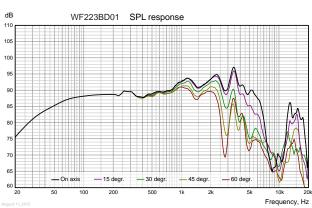
20

20

Ohm

300 200 100

WF223BD01/02 8¾" die cast, paper/glass fibre cone mid/woofers



WF223BD01 Impedance response

200

Smoothing: 1/6 oct.

10k

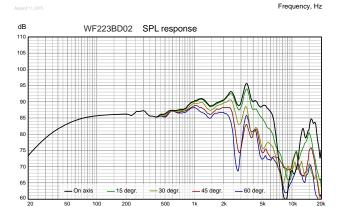
Measuring conditions, impedance Driver mounting: Free air, no baffle, back side open (no cabinet) Input signal: Stepped sine wave, semicurrent-drive, nominal current 2 mA Smoothing: None

Measuring conditions, SPL

wave

Driver mounting: Flush in infinite

baffle, back side open (no cabinet) Microphone distance: 1.0 m Input signal: 2.83 VRMS stepped sine



WF223BD02 Impedance response

500

Measuring conditions, SPL Driver mounting: Flush in infinite baffle, back side open (no cabinet) Microphone distance: 1.0 m Input signal: 2.83 VRMS stepped sine wave Smoothing: 1/6 oct.

Measuring conditions, impedance Driver mounting: Free air, no baffle, back side open (no cabinet) Input signal: Stepped sine wave, semicurrent-drive, nominal current 2 mA Smoothing: None

Specifications are subject to change without any further notice. Copyright © 2015 by Wavecor Ltd., Guangzhou, China. All rights reserved. Wavecor® is a registered trademark of Wavecor Ltd. For more information please visit <u>www.Wavecor.com</u>

Frequency, Hz

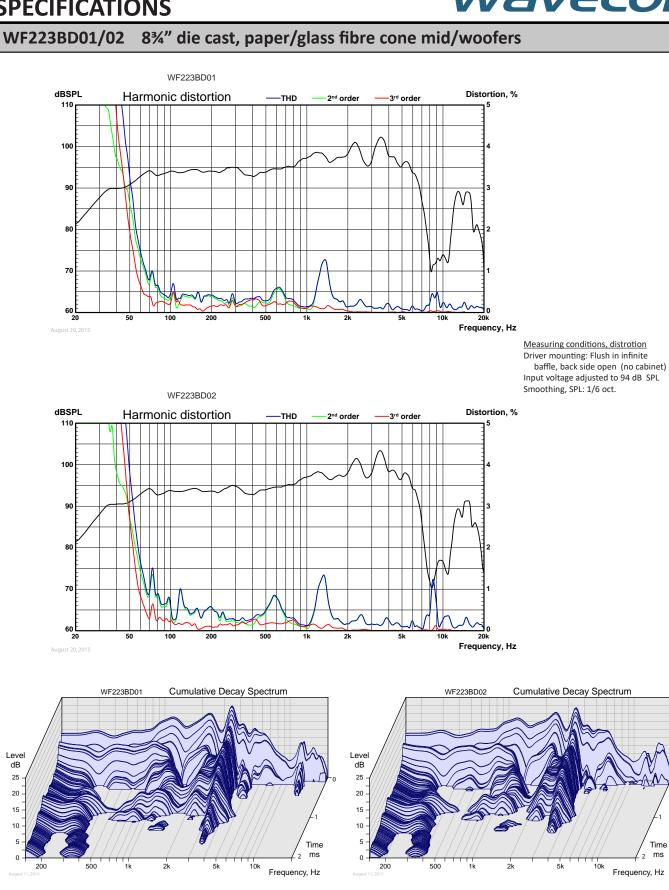
Frequency, Hz



Time

ms 2

SPECIFICATIONS



Specifications are subject to change without any further notice. Copyright © 2015 by Wavecor Ltd., Guangzhou, China. All rights reserved. Wavecor® is a registered trademark of Wavecor Ltd. For more information please visit www.Wavecor.com

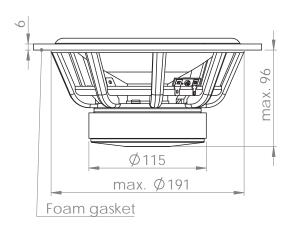
SPECIFICATIONS

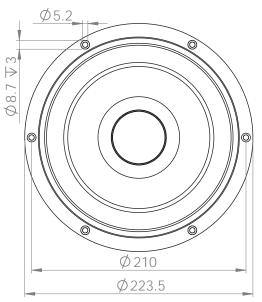


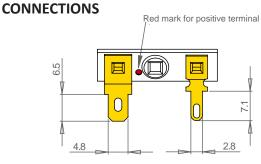


OUTLINE DRAWING (nominal dimensions)

Dimensions in mm







Thickness, both terminals: 0.5 mm Terminal plating: Gold

PACKAGING AND ORDERING INFORMATION

Part no. WF223BD01-01	4 ohm version, individual packaging (one piece per box)
Part no. WF223BD02-01	8 ohm version, individual packaging (one piece per box)

Latest update: Apr. 19, 2018

Specifications are subject to change without any further notice. Copyright © 2015 by Wavecor Ltd., Guangzhou, China. All rights reserved. Wavecor® is a registered trademark of Wavecor Ltd. For more information please visit <u>www.Wavecor.com</u>